LEARNING THE HEBREW ALPHABET

You will now be shown how to learn the Hebrew alphabet, using the same kind of imagery technique you have used for learning Hebrew words. Don't expect to get all the letters after one read through it. It is very important that you spend at least 10 seconds picturing each image in your mind's eye.

- 1. The letter is ALEF (silent)
- Imagine Nooks like the veins of A LEAF.
- 2. The letter is BEHT (B)

 Imagine looks like A BAIT dangling from a fishing line.
- 3. The letter \supseteq is VEHT (V)

Imagine Dooks like a WEIGHT you have to carry.

- 4. The letter is GIMEL (G)
- Imagine Ilooks like a CAMEL on its hind legs.
- 5. The letter is DALET (D)

Imagine looks like someone with a DULL HEAD.

- 1.
- 2.
- 3.
- 4.
- 5. 💦

The next set of letters:

- 1. The letter \prod is HEY (H)
- Imagine I looks like a barn for keeping HAY.
- 2. The letter $\fint \fint \f$
- Imagine looks like a VALVE
- 3. The letter is ZAYIN (Z)
- Imagine I looks like a letter SIGHING.
- 4. The letter \prod is CHET (CH)
- Imagine I looks like a fully shaped HEAD

(The CH sound is like the CH in the Scottish loch)

- 5. The letter 2 is TET (T)
- Imagine looks like a Blue TIT preening.

- 1. 🔼
- 2. 🞵
- 3. 🕽
- 4.
- 5. 1

The next set of letters:

- 1. The letter is YOD (Y)
- Imagine looks ODD.
- 2. The letter is KAF (K)
- Imagine looks like the plan of a CAFÉ.
- 3. The letter is KHAF (KH)
- Imagine looks like HALF the letter KAF.
- 4. The letter is LAMED (L)
- Imagine looks like a LLAMA on its hind legs.
- 5. The letter is MEM (M)
- Imagine looks like the place your MEMory is stored.

- 1.
- 2. 7
- 3.
- 4. 互
- 5.

The Hebrew Alphabet

- 1. The letter is NOON (N)
- Imagine \mathbf{I} is where you shelter at high NOON.
- 2. The letter is SAMECH (S)
- Imagine looks like your STOMACH.
- 3. The letter is AYEEN (SILENT)
- Imagine $\begin{picture}(1,0)\put(0,0){\line(0,0){100}}$
- 4. The letter **a** is PEH (P)
- Imagine the dot on Dooks like a little PEA on a mountain.
- 5. The letter **b** is FEH (F)

Imagine you FAINT when you see the dot is missing on lacksquare.

- 1. 5
- 2.
- 3. 🎾
- 4.
- 5.

Some more letters:

1. The letter is TZADEE (TZ)

Imagine **S** looks like someone with SAD EARS, sideways on.

2. The letter is KOF (K)

Imagine looks like someone with her mouth open after a large COUGH.

3. The letter is REHSH (R)

Imagine looks like the finishing line of a funny RACE.

4. The letter is SHEEN (SH)

Imagine $\begin{tabular}{c} \end{tabular}$ looks like a letter where the sun SHINES on the right hand side.

5. The letter is SEEN (S)

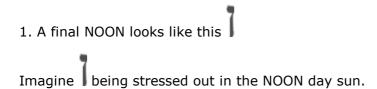
Imagine $\begin{tabular}{c} \begin{tabular}{c} \be$

6. The letter \prod is TAV (T)

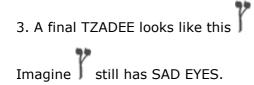
Imagine Γ is a TOUGH looking letter.

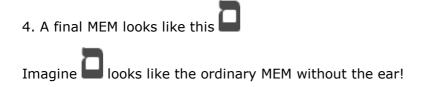
- 1.
- 2.
- 3.
- 4.
- 5. 7
- 6. 🕇

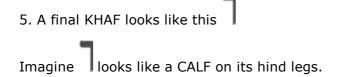
Here are some other letters you should know:











- 1. 7
- 2.
- 3. 🛚
- 4.
- 5.

Vowels

1. The letter • is SILENT

Imagine • is a SILENT dripping tap.

2. The letter • is OO as in FOOD.

Imagine • looks like food OOZING from your mouth.

3. The letter is OO as in FOOD.

Imagine looks GOOD.

4. The letter is 0 as in SPOT.

Imagine 1 looks like a SPOT.

- 1.
- 2.
- 3. **1**
- ⊿ 1̇́

The answers are on the previous page.

Produced by:

Dr Michael M. Gruneberg, Linkword Languages
92 Westport Avenue, Mayals, Swansea, SA3 5EF, UK

E-mail:

mg@linkwordlanguages.com

Telephone:

UK: 01792 401134

Website:

www.linkwordlanguages.com